

MODEL 10LS SPECIFICATION

1.0 General	Specifications
-------------	-----------------------

There will be furnished one (1) only Grind Hog^{TM} Model 10LS Comminutor as manufactured by G.E.T. Industries, Inc. Rotation shall be in a \square clockwise (standard) / \square counter-clockwise (optional) direction.

1.1 Design Criteria

The comminutor shall be designed to handle the flows indicated below, within the head loss noted.

- (a) hydraulic capacity 1.2 MGD (4500m³/day)
- (b) satisfactory operation shall occur under conditions of zero flow
- (c) head loss at peak flow shall not exceed 10 inches (254 mm)
- (d) design shall be such that the flow enters the size reduction and screening device horizontally and exits vertically downward to facilitate the flushing of solids

1.2 Casing and Curb Ring

Shall be:

- (a) of heavy-duty construction and of high quality cast iron
- (b) machined flat and complete with three (3) holes for anchor bolts
- (c) of the open type allowing free access for complete cutting bar and shear bar mechanism maintenance and inspection without dismantling the unit

1.3 Rotating Drum Screen

(a) heavy-duty Cast Ductile Iron ASTM 536, grade 60-45-18

1.4 Cutting Elements

- (a) replaceable shear bars constructed of high-quality A2 tool-steel shall be attached to the rotating drum. Each shear bar shall be machined from solid bar stock, surface ground to establish exact tolerances
- (b) stationary cutting bars (3), shall be of high-quality 01 tool steel hardened to a minimum of 56 Rockwell C, and shall be reversible, allowing for four (4) sets of cutting edges prior to sharpening or replacement
- (c) all submerged fasteners shall be of stainless steel

1.5 Motor

Immersible 1 1/2 Hp. Motor, 1750 RPM,	_ volt,	phase,	cycle, suited to	o periodio
submergence. Power cable length 25 ft. (7.6 m	า).			

1.6 Drive Arrangement

- a) the motor shall be close-coupled to a speed reducer drive, a heavy duty planetary gear of the totally enclosed non-vented type suitable for total submergence during emergencies
- b) double seals on the output shaft shall ensure flood-proof operation through a reduction ratio of 35:1

G.E.T. INDUSTRIES INC.

Toll Free: 877-213-7418 Email: get@grindhog.com Web: www.grindhog.com

SPECIFICATION cont'd...

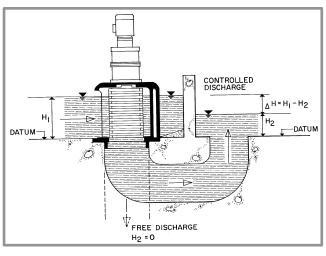


- c) the cycloidal reducer shall be capable of withstanding shock loads to 500% of its mechanical rating of 4.27 Hp. and be warranted for two (2) years
- d) the drive shall have a minimum full load efficiency of 90% and be pre-lubricated with grease, requiring routing maintenance every 500 to 1,000 hours

A) 'KWIK-LIFT' WET WELL REMOVAL SYSTEM

The Comminutor shall be equipped with a slide rail system which will allow the Grind Hog[™] to be removed without entering the wet well. The guide rails shall be 304 schedule 40 stainless steel pipe, 1.5 inches in diameter, and shall be of adequate length as shown on the drawings. Guide rail support shall be 304 stainless steel and shall be mounted to the wet well wall. All attaching hardware shall be of stainless steel and shall be supplied by the contractor.

Toll Free: 877-213-7418 Email: get@grindhog.com Web: www.grindhog.com



GENERAL DATA

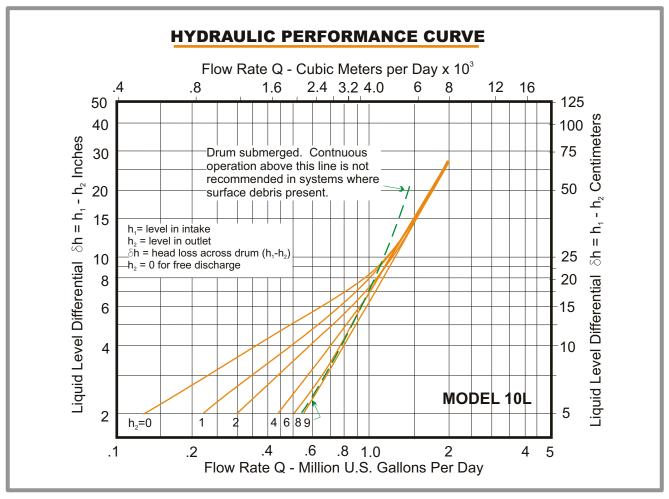
 Capacity
 0-1.2 MGD (US)
 0-4500 m³/day

 Drum Diam.
 9.4 in
 23.9 cm

 Inlet Area
 97 in²
 625.8 cm²

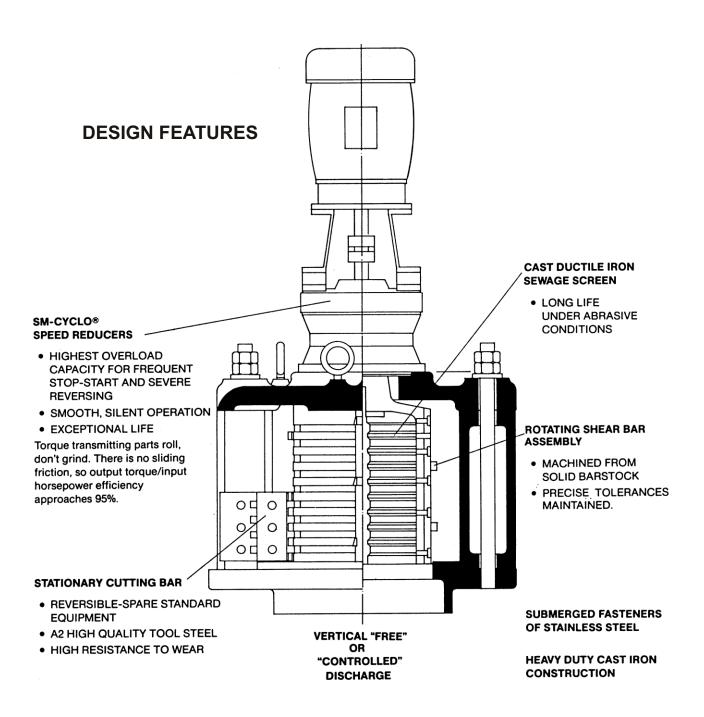
 Outlet Area
 45 in²
 290.3 cm²

 Slot Width
 0.470 in
 12 mm



E-mail: get@grindhog.com • Web: www.grindhog.com





E-mail: get@grindhog.com • Web: www.grindhog.com



MECHANICAL DETAIL

